HS-422S Accelerometer

4-20mA acceleration output via Braided Cable

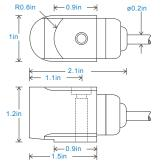
Key Features

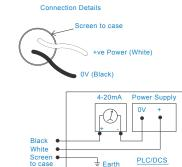
- 4-20mA acceleration output
- · For use with PLC/DCS systems
- · Side entry for easy access

Industries

Building services, Pulp and Paper, Mining, Metals, Utilities, Automotive, Water, Pharmaceutical







Technical Performance

 $\begin{array}{c} \mbox{Mounted Base Resonance} & 10\mbox{kHz min} \\ \mbox{Acceleration Ranges} & \mbox{see: 'How To Order' table $\pm 10\%$} \\ \mbox{Nominal 80Hz at } 22\mbox{°C} \\ \mbox{Frequency Response} & 600\mbox{cpm (10Hz) to } 300\mbox{kcpm (5kHz)} $\pm 5\%$} \\ \mbox{- ISO10816} \\ \mbox{Isolation} & \mbox{Base isolated} \\ \mbox{Range} & \mbox{see: 'How To Order' table} \\ \mbox{Transverse Sensitivity} & \mbox{Less than } 5\% \\ \end{array}$

Mechanical

Case Material Stainless Steel Sensing Element/Construction PZT/Shear Mounting Torque 5.9ft. lbs Mounting Bolt Provided see: 'How To Order' table x 1.2in long Weight 6.5 oz. (nominal) Maximum Cable Length 3,280 ft. Standard Cable Length Braided - length to be specified with order Sheilded Cable Mounting Threads see: 'How To Order' table

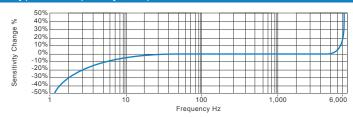
Electrical

Current Output 4-20mA DC proportional to acceleration
Supply Voltage 15-30 Volts DC (for 4-20mA)
Settling Time 1 seconds
Output Impedance Loop Resistance 600 Ohms max. at 24 Volts
Case Isolation >108 Ohms at 500 Volts

Environmental

Operating Temperature Range -13 to 194°F
Sealing IP65
Maximum Shock 5000g
EMC EN61326-1:2013

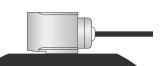
Typical Frequency Response



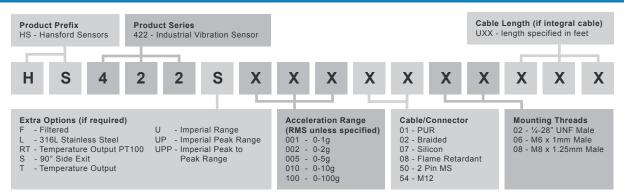
Applications

Fans, Motors, Pumps, Compressors, Centrifuges, Conveyors, Air Handlers, Gearboxes, Rolls, Dryers, Presses, Cooling, VAC, Spindles, Machine Tooling, Process Equipment

Vibration sensor should be firmly fixed to a flat surface (spot face surface may be needed to be produced and cable anchored to sensor body.)



How To Order





www.hansfordsensors.com sales@hansfordsensors.com

